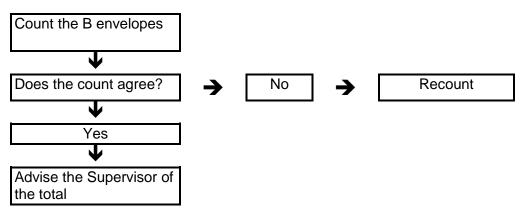
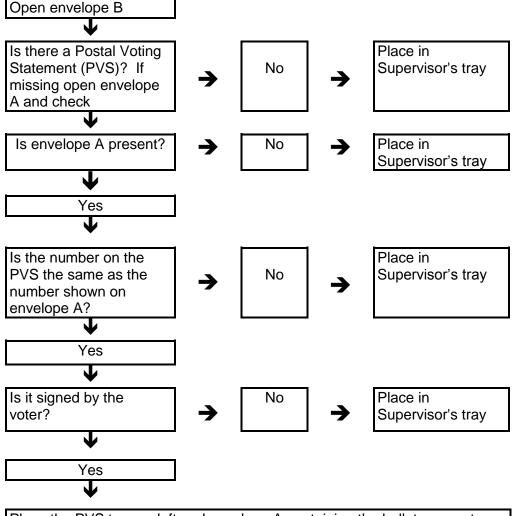
#### SCOTTISH INDEPENDENCE REFERENDUM – 18 SEPTEMBER 2014

#### INSTRUCTIONS TO STAFF DEALING WITH THE OPENING OF POSTAL VOTERS' BALLOT PAPER ENVELOPES

### **STAGE 1 - VERIFICATION**

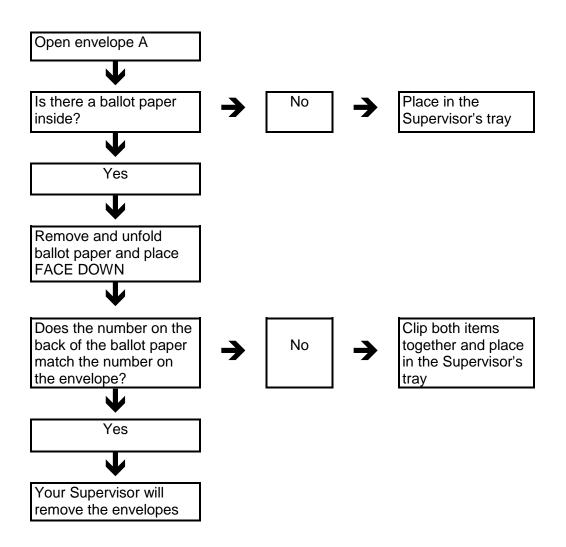


### **STAGE 2 – OPENING AND CHECKING POSTAL VOTERS' ENVELOPES**



Place the PVS to your left and envelope A containing the ballot papers to your right

## **SEE OVERLEAF FOR STAGES 3 AND 4**



# **STAGE 4 – COUNTING THE BALLOT PAPERS**

